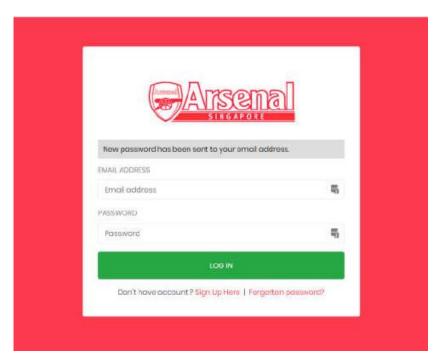
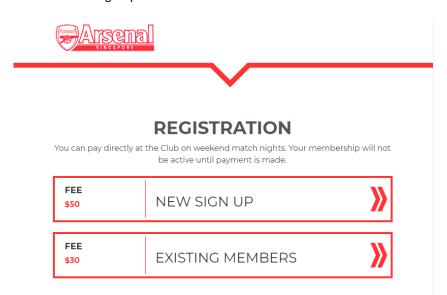
- 1. You can register and make payment as a new member via the website: members.arsenalsingapore.com/v2/
- 2. At the main page below, please click on "Sign Up Here" tab



3. Select "New Sign Up"



4. Fill in the form below (fields with * are compulsory) and check the boxes for declaration and consent before clicking on "Next Step"



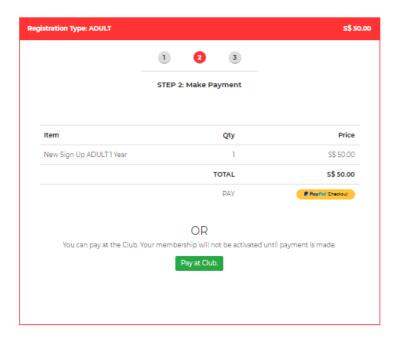
REGISTRATION



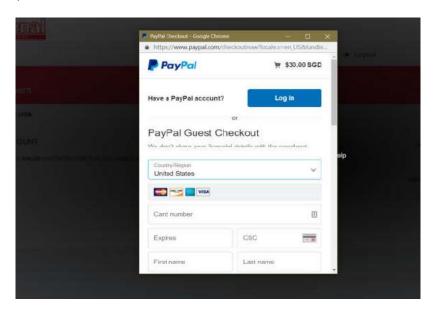
5. At the page below, you can select either to make payment online by using "PayPal checkout" or make payment to the Exco in person on weekend match nights. Kindly note you do not need to have a PayPal account to make payment online and you can choose to make payment as a "Guest" without having to register for a PayPal account. In addition, your membership will only be valid after payment has been received



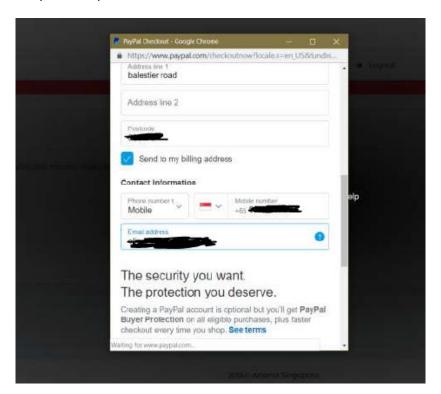
REGISTRATION



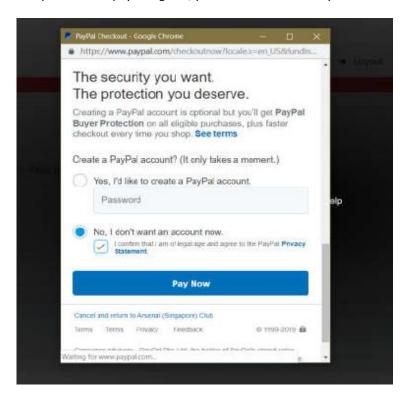
6. Change country to "Singapore" and you can choose to pay as a guest or login to your existing PayPal account if you have one



7. Input the required details



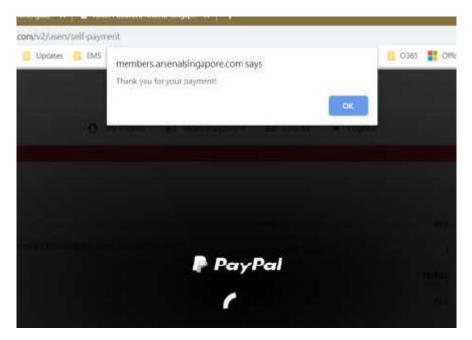
8. If you chose to pay as a guest, you can now create a PayPal account or continue payment without creating one



9. Depending on the credit / debit card you are using for payment, you may be required to input a One Time Password (OTP) sent by the issuing bank via sms / email to validate the transaction



10. Once payment has been successfully processed, you will see the pop-up message below confirming payment has charged to your credit / debit card



- 11. Upon confirmation of successful payment by PayPal, you will receive an email providing the password for you to login to your member profile. If you choose to make payment in person, you will receive the email after we have issued the receipt to you and updated the payment status in the system
- 12. If you have any queries or assistance, please send an email to enquiry@arsenalsingapore.com and we will get back to you as soon as possible